

FLORENCE CITY

SCHOOL SYSTEM SNAPSHOT: 2020 EDITION* P.O. Box 10 | Florence, AL 35631 | (256) 768-3015

Superintendent Board Members Dr. Jimmy Shaw

Bill Griffin, Laura F. Hardeman, William S. Gullett, Jr., David K. Howard, Vicky Kirkman, Britton Watson

By the Numbers

	Schools ¹	8
	Students/ADM ²	4,342
X	Free & Reduced Lunch	44%
	Community Eligibility Program	46%
	Number of Route Buses ³	34
	State-Funded Buses ⁴	94%
	Students Bused	1,821
Å	Full-Time Employees	510
••	Teachers	312
	Principals/ Assistant Principals	16
	Counselors	14
	Librarians	7
	Other Certified Employees	9
	Support Personnel	152
Schools with enrollment, including Alternative and Career Technical Education		

¹ Schools with enrollment, including Alternative and Career Technical Education ² Average Daily Membership

- ³ Data collected in FY16 and used for FY18 funding
- ⁴ Percent of school system bus fleet renewal eligible for state funding
- ⁵ Calculation excludes Transportation Fleet Renewal and Public School Fund Capital Outlay
- ⁶ 2017-2018 NEA Rankings of the States

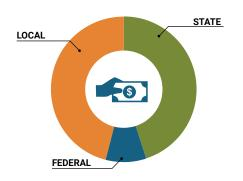
\$3,572,800 2.67 Cost of One Month's Number of Months **Operation**⁵ **Reserve Balance Compare Your School System Total Per-Pupil Expenditures (PPE)** FLORENCE CITY \$11,271 ALABAMA AVERAGE \$9,901 ALABAMA LOWEST SYSTEM \$5,913 \$13,445 ALABAMA HIGHEST SYSTEM UNITED STATES AVERAGE⁶ \$12,602 **Florence City** Per Pupil Expenditures Federal PPE Rank _____ 80 State PPE Rank _____67 Local PPE Rank _____8 Per Pupil Expenditures among 137 systems

OVERALL SYSTEM RANK

* THIS REPORT INCLUDES FISCAL YEAR 2018 DATA

School System Revenue

How was your school system funded?¹






Salaries

Benefits

School System Spending

How did your school system spend state & local dollars?

STATE



² Does not include debt service or capital outlay

³ Includes 10-mill match



LOCAL

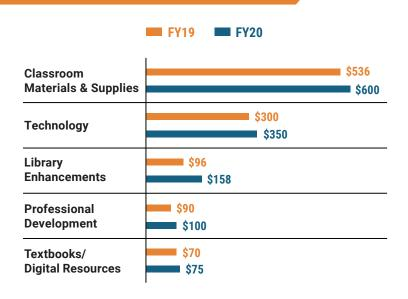
Salaries

Benefits

Non-Personnel

Operations

Instructional Support



Educational Advancement & Technology Fund⁴



⁴These one-time supplemental funds may be used for repairs and deferred maintenance, classroom instructional supplies, insurance for facilities, transportation, technology and school safety measures.

System Debt

TOTAL DEBT⁵ \$54,545,602

DEBT PER STUDENT \$12,561

⁵ The debt totals in system audit reports may differ due to audit adjustments

43 South Jackson Street Montgomery, Alabama 36104

1-800-562-0601 | AlabamaSchoolBoards.org

У @AlaSchoolBoards 🛛 f Facebook.com/AlabamaSchoolBoards



Sally Smith, J.D. **Executive Director**

Lissa Tucker, J.D. Director of Government Relations